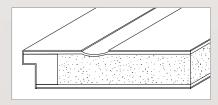





MODENA

WHITE SPRAY-PAINTED **DOORS**

Grooves give the white spraypainted MODENA doors classic elegance. Doors can be made even more interesting with rounded or MINI-R edges.





COLORLINE white spray-painted



COLORLINE white spray-painted



COLORLINE white spray-painted



COLORLINE white spray-painted

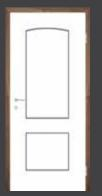


COLORLINE white spray-painted




COLORLINE white spray-painted R11L





COLORLINE white spray-painted R14L



COLORLINE white spray-painted R15L



COLORLINE white spray-painted R16L



COLORLINE white spray-painted R17L



COLORLINE white spray-painted R21L



COLORLINE white spray-painted R22L



COLORLINE white spray-painted R23L



COLORLINE white spray-painted R24L



COLORLINE white spray-painted R36L




COLORLINE white spray-painted R90L



COLORLINE white spray-painted R95L



THREE SHADES OF WHITE



COLORLINE MODENA white spray-painted SIGNAL WHITE similar to RAL 9003 (BE PLE2)



COLORLINE
MODENA white spray-painted
PURE WHITE
similar to RAI 9010 (BE PLF)

COLORLINE MODENA white spray-painted TRAFFIC WHITE similar to RAL 9016 (BE PLE7)









A RICH ARRAY OF COLOUR SHADES

makes your ideasbecome a reality. Choose your colour from the RAL colour chart.

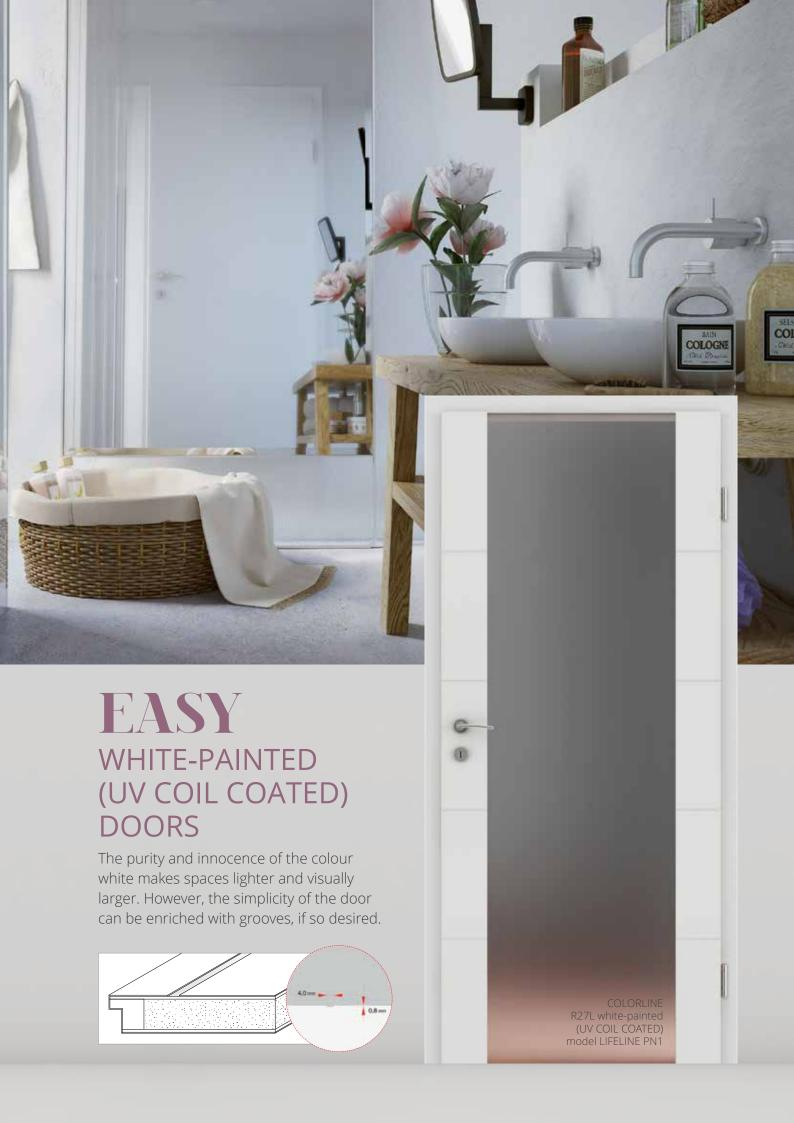




Due to climatic influences, materials can

change in dimension. If, for example, the air temperature drops, hygroscopic products, including doors, start to stretch and become curved.

Wood and wood materials stretch under the influence of moisture (a 2-metre long board stretches by approx. 2.5 mm when exposed to 5% moisture), whereas metal and plastic materials change according to temperature.







TWO SHADES OF WHITE



COLORLINE EASY white-painted PURE WHITE similar to RAL 9010 (BE LAK)



COLORLINE EASY white-painted TRAFFIC WHITE similar to RAL 9016 (BE LAK4)

